


PFO Occlusion System Nit-Occlud® PFO

The Nit-Occlud® PFO occluder is a new generation of occlusion systems, leading to optimal performance and effective closure.

Nit-Occlud® PFO is a double-umbrella occluder with dacron membranes in a unique design: The occluder is knitted from a single Nitinol wire. Therefore, it has a low profile and no protruding clamps.

www.pfmmedical.com



Nit-Occlud® PFO is knitted from a single Nitinol wire, making protruding fixation-clamps obsolete. Nit-Occlud® PFO`s unique single-layer distal disc, reduces the metal used in the left-atrium (LA) by 50%, decreasing the thromboembolic risk.

Benefits

Patented single-wire knit

Due to the single-wire design, there is no need for protruding clamps which are usually used. This results in a very low profile.

Special design

The occluder consists of a double-layer right atrial disc and a single-layer left atrial disc. The thrombo-embolic risk is lowered by reducing the amount of Nitinol being used in the LA (50%).

Accelerated endothelialisation

A polyester membrane facing the LA promotes accelerated endothelialisation

Various sizes

The Nit-Occlud® PFO is available in diameters of 20 mm, 26 mm and 30 mm.

Easy to use


The easy-to-use application system was developed specifically for Nit-Occlud® PFO procedures. The device is premounted, retrievable and easy to position and to deploy.

Details

- ▶ Single-wire knit
- No need for protruding clamps to fixe loose wire ends
- Very low-profile
- ▶ Concave single-layer left atrial disc
- ▶ 50% reduction of metal in the left atrium
- ▶ Good adaption to the septal wall
- ▶ Soft and atraumatic rim

- LA polyester face accelerating endothelialisation
- > Pre-mounted 9 F and 10 F systems
- ▶ Easy to reposition and to retrieve
- ▶ Simple to release
- ▶ Good radiopacity
- MR conditional

Knowledge



PFO occluders of competitors are made from several wires, with the need to fix the loose ends with clamps.


Nit-Occlud® PFO however is knitted out of a single Nitinol wire, making these fixations obsolete.

Knowledge



The distal part of Nit-Occlud® PFO is designed as a concave single-layer disc. This reduces the amount of metal by half in the left atrium, thus providing best patients benefit by reducing the thrombo-embolic risk.

Function



The implant is connected to the pusher via retaining wires. A locking wire fixes this connection. To release the implant, the locking wire has to be pulled through the loop of the retaining wires.

- Locking wire
- 2 Retaining wire
- 3 Part of the implant

Scan the QR code or follow the link and see how the implant works



http://www.pfmmedical.com/clip-pfo

Portfolio

Nit-Occlud® Implantation Sheath PFO Implantation Accessory

Nit-Occlud® PDA
PDA Occlusion Device (coil type)

Nit-Occlud® Lê VSD

VSD Occlusion Device (coil type)

Nit-Occlud® PFO

PFO Occlusion Device (umbrella type)

Multi-Snare®

Grasping device

Ordering Information



Nit-Occlud® PFO > Permanent implant for the closure of Persistent Foramen Ovale (PFO) **>** Content: Implant, loader, delivery system

REF	Diameter	Recommended Implantation Sheath	Recommended Implantation Sheath Length
182020V1	20 mm	9 F	max. 90 cm
182026V1	26 mm	9 F	max. 90 cm
182030V1	30 mm	10 F	max, 90 cm

Contact

Should you have any questions our Customer Solutions Team will be glad to assist you.

service@pfmmedical.com
 +49 (0)2236 9641-221

\(\) +49 (0)2236 9641-20

pfm medical ag Certified according to Products are subject to alterations
Wankelstraße 60 DIN EN ISO 13485 Nit-Occlud®: registered trademark
50996 Köln, Germany in Germany

Manufacturer:

pfm medical mepro gmbh, Am Söterberg 4,66620 Nonnweiler-Otzenhausen, Germany, C ϵ 0124